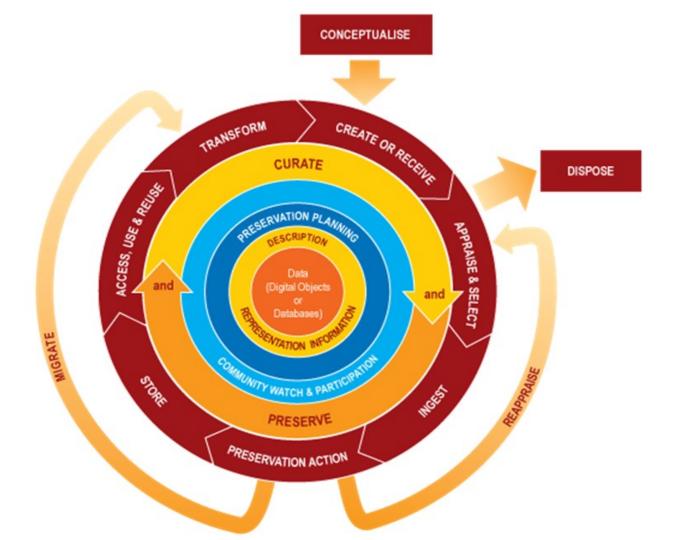
The Digital Stewardship Lifecycle

Digital Stewardship Curriculum

Digital Stewardship Lifecycle Models

- provide a basic set of guidelines and visualization of steps
- come in many levels of detail
- WILL be updated



Get it

Find, select, prioritize materials, accept donations, digitize originals, and create copies.

Check it

Continually ensure that materials in your collections are created and maintained up to your standards for quality, organization, and description.

Digital Stewardship Lifecycle

Share it

Provide access to materials through exhibits, online collections, educational programs. Make available for research.

Save it

Preserve and protect materials for the long term. Plan for a secure place to save files, that can expand to hold your growing collections.

Get it

Find, select, prioritize materials, accept donations, digitize originals, and create copies.

Check it

Continually ensure that materials in your collections are created and maintained up to your standards for quality, organization, and description.

Save it

Preserve and protect materials for the long term. Plan for a secure place to save files, that can expand to hold your growing collections.

Share it

Provide access to materials through exhibits, online collections, educational programs. Make available for research.

Get it

Assess community needs, provide equipment to digitize materials in homes, ensure community values are upheld throughout all policies and processes.

Check it

Define protections for cultural materials. Prioritize collections involving community members. Form a cultural committee to help make informed decisions.

Digital Stewardship Lifecycle *Cultural Checks*

Share it

Define access based on cultural protocols for viewing, sharing, and circulating materials. Create levels of access reflecting what already exists in your community.

Save it

Preserve materials with cultural values, definitions, and goals in mind. Gather traditional knowledge about care and storage. Reach out to elders and others for support.

Get it

Assess community needs, provide equipment to digitize materials in homes, ensure community values are upheld throughout all policies and processes.

Check it

Define protections for cultural materials. Prioritize collections involving community members. Form a cultural committee to help make informed decisions.

Save it

Preserve materials with cultural values, definitions, and goals in mind. Gather traditional knowledge about care and storage. Reach out to elders and others for support.

Share it

Define access based on cultural protocols for viewing, sharing, and circulating materials. Create levels of access reflecting what already exists in your community.

Cultural Checks

Emphasize in your:

- Digital Stewardship Lifecycle
- Policies
- Procedures
- Workflows

Topics to Consider Including

- Digitization Workflows
- Standards
- Digital Preservation topics
- File Management
- Physical Preservation
- Policy work and future needs

More topics...

- Intellectual Property basics
- Digital Return Projects
- Quality Control
- Mukurtu CMS
- Community collaboration

Audience for your Lifecycle

• Staff in your department

• Other departments/governance

• Community members/public

General Digital Lifecycle Questions

- technical needs
- informational needs
- management needs
- preservation needs

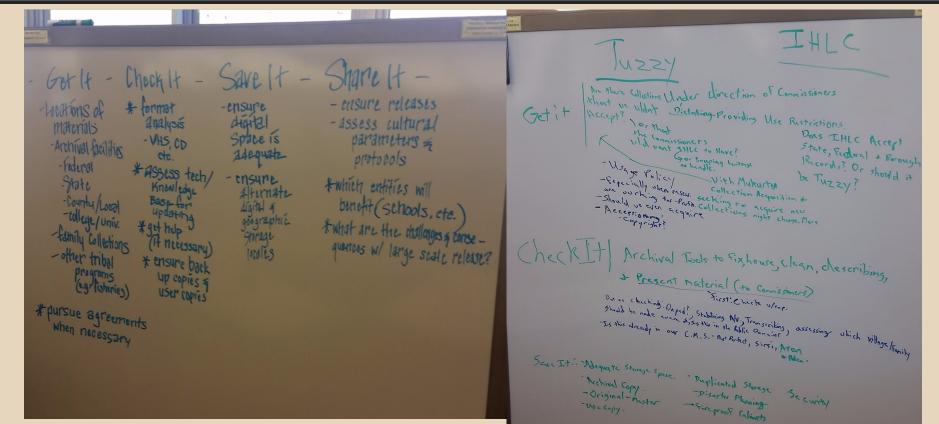
TALM focused digital stewardship

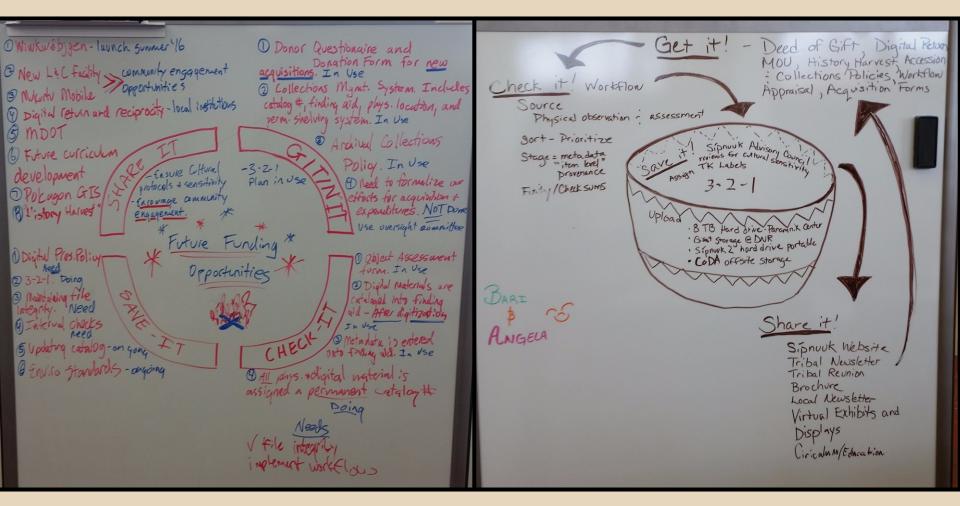
- Another layer of questions
 Adding cultural values, needs: "checks"
- What are your important checks?
- When do they occur in your model?
- How do they get put into practice?


Your Turn

- Create your own Digital Stewardship Lifecycle Model
- Tailor "Get it, Check it, Save it, Share it" to your own institution
- Add in community specifics and cultural checks

Examples of Digital Stewardship Lifecycles









Digital Stewardship Lifecycle Review

- Provides a **roadmap** for how you care for your collections
- Encompasses all aspects of stewardship of materials
- Dynamic-will change over time
- Four basic "buckets"
- Emphasizes cultural values at all stages